







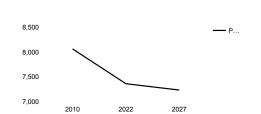
Breaux Bridge



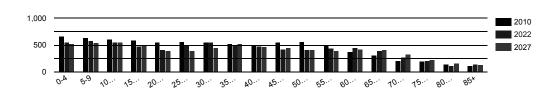
7,359



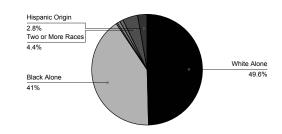
-0.35%







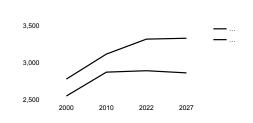




→ Housing & Income



2,893





TOTAL HOUSING UNITS

3,320





817



427

-

MEDIAN HOME VALUE \$178,589

AVERAGE HOME VALUE \$242,522





MEDIAN HOUSEHOLD INCOME 0.00%

PER CAPITA INCOME 2.36%



INCOME PROJECTION

MEDIAN HOUSEHOLD \$52,808 **→** \$58,812

AVERAGE HOUSEHOLD \$81,898 → \$91,350

PER CAPITA \$32,288 **→** \$36,275

▼ Workforce



TOTAL BUSINESSES

441



TOTAL EMPLOYED

4,258



WORKERS 16+

3,182

2022 HEALTHCARE/SOCIAL ASSIST



BUSINESSES 37 EMPLOYED 1,205 2022 RETAIL TRADE BUSINESSES



BUSINESSES 85 EMPLOYED 1,041 2022 ACCOMMODATION/FOOD SERVICE



BUSINESSES 37 EMPLOYED 429 2022 FOOD SERVICE/DRINKING



BUSINESSES 31 EMPLOYED 372 2022 GENERA MERCHANDIS



BUSINESSES
5
EMPLOYED
328

2022 EDUCATIONAL SERVICES -BUSINESSES



BUSINESSES 9 EMPLOYED 318

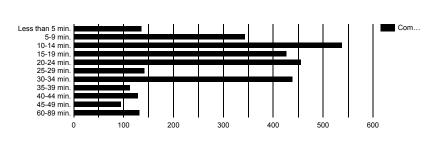


SOME HIGH SCHOOL 509 GRADUATED HIGH SCHOOL 1,878 ASSOCIATES DEGREE 305 BACHELOR'S DEGREE 528 GRADUATE DEGREE 311

AVERAGE COMMUTE TIME

25 min.

RESIDENT COMMUTERS 1,362













Show Full Data

These materials are protected by copyright and trademark laws. The information contained herein is provided on an "as is" basis. The provider make no guarantees or representation about the accuracy or completeness of the information and disclaim all warranties – express or implied – including but not limited to warranties of merchantability, fitness for a particular purpose and non-infringement.

We are not responsible for any damages arising from the use of information on this site. It is your responsibility to independently investigate the information's accuracy and completeness, and to determine to you satisfaction the suitability of a property for your needs. Any projections, opinions, assumptions, or estimates used are for example only and do not represent the current or future performance of any property.